Features

- CE conformity
- Stainless steel 316L diaphragm
- Differential pressure from 0.2 to 25 bar
- Piezoresistive technology, silicone oil filled
- Isolated construction, able to test various media
- A wide range of pressure and electrical connections
- Output signals: 4-20mA and 0-10V, 0-5V voltage output



Descriptions

SS309 series differential pressure sensor is very rugged and designed for use as a wet/wet differential pressure transmitter, it can be used to measure gas or liquid pressure compatible with stainless steel wetted parts and viton. A high performance piezoresistive differential pressure transducer is sealed by O-ring inside as the pressure sensing element, silicone oil is filled in the transducer housing between the silicon chip and stainless steel 316L diaphragm, the measured pressure act on the silicon chip through the diaphragm and silicone oil

SS309 series has two pressure ports for high and low pressures, the output signal generated by the piezoresistive bridge sensor is amplified into a useable voltage or 4-20mA output signal, it comes in a variety of mechanical and electrical configurations, is ideal for differential pressure measurement of petroleum, chemical industry, power station and also used for flow measurement.

Fixing & suggestions

- 1, Suggest to make two pressure ports horizontally to reduce installation direction effect.
- 2, Suggest to install a tri-valve between the measured point and transmitter to make the media adding on the transmitter's positive and negative cavities slowly.

Technical data

Performance (EN 60770)

Accuracy @ 25 °C	± 0.5% F.S. (incl. non-linearity, hysteresis and repeatability)	
Response time	nse time ≤ 4 ms	
Pressure type	Differential	
Long term stability	≤ 0.2% F.S./Year	
Temperature coefficient	± 0.03% F.S./°C	

Pressure & overload (Unit: bar)

Pressure	0.35	0.7	1.0	2.0	3.5	7.0	10	16	20	25
Overload	1.0	2.5	2.5	5.0	5.0	10	15	20	30	30
Static pressure	16	16	16	16	16	16	25	25	40	40

Electrical specifications

Output signal	4-20mA	0-10V	0-5V/0.5-4.5V	0.5-4.5V	10%-90%
Supply voltage	9-30Vdc	12-30Vdc	9-30Vdc	5Vdc	5V ratio-metric
Polarity protected	yes	yes	yes	yes	yes
Short-circuit protected	yes	yes	yes	yes	yes
Zero and span adjustment	No	No	No	No	No
Surge protection	yes	yes	yes	yes	yes

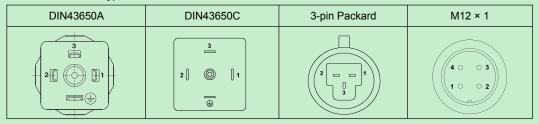
Environmental conditions

Medium temp range	-20 → +100 °C	
Ambient temp range	$-20 \rightarrow +80$ °C (depending on electrical connection)	
Compensated temp range	0 → +70 °C	
EMC - Emission	EN 61000-6-3	
EMC - Immunity	EN 61000-6-1	
Insulation resistance	> 100 MΩ at 250 V	

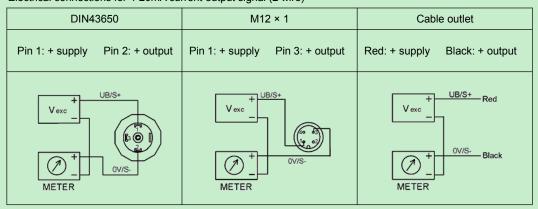
Mechanical characteristics

Materials	Diaphragm Stai		inless steel 316L (typical)		More options see page 5	
	Housing Stai		nless steel 304 (typical) S		Stainless steel 316L (optional)	
	Pressure connection		Stainless steel 304 (typic	al)	Stainless steel 316L (optional)	
	Electrical connection		Depending on the connection type			
	O-ring		FKM / Viton (typical)		EPDM (optional)	
Pressure connection	1/4" BSP, 1/4" N	PT, 9/	16-18 UNF, M14 x 1.5		More options see page 5	
Electrical connection	DIN43650A, DIN43650C, Cable outlet, M12 × 1, LED Display				D Display	
Weight	500g (depending on pressure connection and electrical connection)					
Sealing rating	IP 65 (fulfilled together with mating connector)					

Electrical connector type



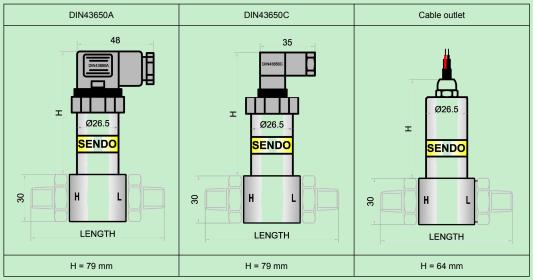
Electrical connections for 4-20mA current output signal (2 wire)

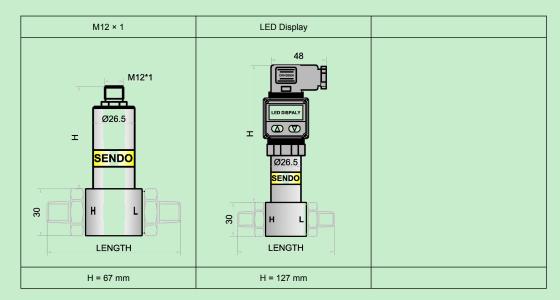


Electrical connections for 0-10V, 0-5V, 0.5-4.5V voltage output signal (3 wire)

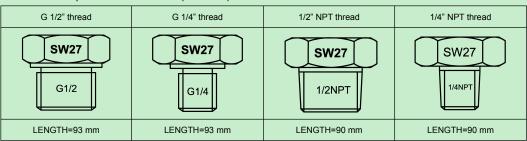
DIN43650	M12 × 1	Cable outlet	
Pin 1: + supply Pin 2: GND	Pin 1: + supply Pin 3: GND	Red: + supply Black: GND	
Pin 3: + output	Pin 4: + output	Blue: + output	
V exc + GND/S-	V exc + UB V exc + GND/S- METER	V exc + Blue GND/S- Black	

Dimensions for electrical connections and housing (Unit: mm)





Dimensions for pressure connections (Unit: mm)



Part number chart (How to order)

PART NUMBER REQUIRED: \$\$309.PL.01.A.02.A.06 (EXAMPLE)

1	Pressure range(bar)	PL				
	PB(00.2) PC(00.35) PD(00.5) PE(00.7) PF(01) PG(01.6) PH(02)					
	PI(02.5) PJ(04) PK(06) PL(010) PM(016) PN(025)					
	1Z(Other pressure range or unit is on request)					
2	Pressure type	01				
	01(Differential)					
3	Electrical connection	Α				
	A(DIN43650A) B(Cable Outlet) C(M12 × 1) D(LED Display) E(DIN43650C) F(Plug type)					
4	Pressure connection	02				
	01(1/4" NPT male) 02(1/2" NPT male) 03(1/8" NPT male) 04(G 1/4" male) 05(G 1/2" male)					
	06(G 1/8" male) 07(PT 1/4" male) 08(PT 1/2" male) 09(PT 1/8" male) 10(9/16-18 UNF male)					
	11(7/16-20 UNF male) 12(1/2-20 UNF male) 13(3/8-24 UNF male) 14(M10 x 1.25 male)					
	15(M14 x 1.5 male) 16(M20 x 1.5 male) 4Z(Other pressure connection is on request)					
5	Signal & supply	Α				
	A(4-20mA & 9-30Vdc) B(0-10V & 12-30Vdc) C(0-5V & 9-30Vdc) D(0.5-4.5V & 9-30Vdc)					
	E(0.5-4.5V & 5Vdc) F(0.5-4.5V & 5Vdc ratiometric)					
6	Cable length	06				
	01(1m) 02(2m) 03(3m) 04(4m) 05(5m) 06(None) 6Z(Other length is on request)					

NON- REQUIRED: \$\$309.PL.01.A.04.A.06 - V5G

1	Material of O-ring sealing	V2B		
	V2B(EPDM)			
2	Material of housing			
	V3C(Stainless steel 316L)			
3	Material of diaphragm	V4E		
	V4D(Titanium) V4E(Tantalum) V4F(Hastelloy-C)			
4	Material of wetted parts (metal parts, not include the diaphragm)	V5G		
	V5G(Stainless steel 316L)			
5	Pulse snubber / Bumper (Anti cavitation, pressure spikes, or pulses)			
	V6H(Assemble into the pressure hole)			

Contact us

Company	Ningbo Sendo Electronic Technology CO., LTD					
Email	sales@send	sales@sendo-sensor.com				
Email	cain.chen@s	cain.chen@sendo-sensor.com				
Factory	No 15, Yongxing 2nd Rd, Chengbei Industrial Park, Huizhou District, 245900 China					
Office	Building. 1#1108, Wante business center, Hi-Tech, 315040 China					
Website	http:/www.pro	essuresensorsuppliers.com	http://www.sendo-sensor.com			
Skype: sendosensor		WeChat: chenjie4884	WhatsApp: +8613616574884			
Tel: 0086-0574-2772	5960	Fax: 0086-0574-27725970	Phone: 0086-13616574884			



WARNING: DO NOT USE THIS PRODUCT AS SAFETY OR EMERGENCY STOP DEVICE OR IN ANY OTHER APPLICATION WHERE FAILURE OF THE PRODUCT COULD RESULT IN PERSONAL INJURY OR EVEN DEATH.