#### **Features**

- 3.3 volt power supply
- 0 to 3v or 0 to 2.5v output
- Stainless steel 316L wetted parts
- Piezoresistive technology, silicone oil filled
- Isolated construction, able to test various media
- A wide range of pressure and electrical connections
- Measuring ranges available from 0-0.1 bar up to 1000 bar

#### **Descriptions**

SS420 series flush diaphragm pressure transmitter is developed to use with a 3.3 v power supply and give 0 to 3v or 0 to 2.5v analog signal. it is an oil-filled silicone sensor designed by the piezoresistive technology, works following the piezoresistive effect, pressure applied by the process media is hydraulically transmitted from the flexible diaphragm, through the filled fluid between the diaphragm and the instrument, to the pressure element.



It is very rugged and robust, flush port connection with material of stainless steel 316L, has a ring on the diaphragm, offers excellent long term and stable performance throughout the complete range of pressures spanning from 0.1 bar up to 1000 bar. SS420 series is highly configurable, with a variety of electrical termination and flush pressure port configurations, the sensor is ideal used in food process and industrial applications to measure the liquid and gas pressures, where the media is either viscous, or is otherwise liable to block the port of a conventional pressure transducer with a recessed diaphragm or pressure port.

#### **Technical data**

#### Performance (EN 60770)

Accuracy @ 25 °C	± 0.5% F.S. (incl. non-linearity, hysteresis and repeatability)		
Non-linearity BFSL (conformity)	± 0.3% F.S.		
Hysteresis and repeatability	± 0.1% F.S.		
Response time	< 4 ms		
Pressure range	Minimum range: 0.1 bar		
	Maximum range: 1000 bar		
	See more details in page 5 (part number chart)		
Overload pressure	2.0 × F.S. (≤ 250 bar)		
	1.5 × F.S. (> 250 bar), 1.2 × F.S. (1000bar)		
Pressure type vented gauge, sealed gauge, absolute			
Long term stability	≤ 0.2% F.S./Year		
Temperature coefficient	± 0.03% F.S./°C		

#### Electrical specifications

Output signal	0-3V	0-2.5V
Supply voltage	3.3Vdc	3.3Vdc
Polarity protected	yes	yes
Short-circuit protected	yes	yes
Zero and span adjustment	No	No

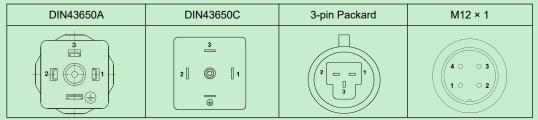
#### Environmental conditions

Medium temp range	-40 → +100 °C	More options see page 6	
Ambient temp range	-20 → +80 °C (depending on electrical connection)		
Compensated temp range	0 → +70 °C		
EMC - Emission	EN 61000-6-3		
EMC - Immunity	EN 61000-6-1		
Insulation resistance	> 100 MΩ at 250 V		

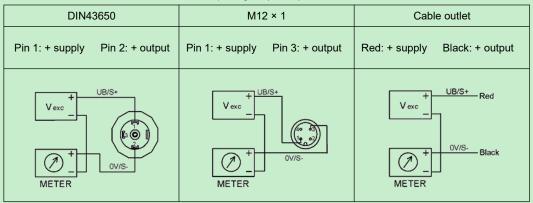
#### Mechanical characteristics

Materials	Diaphragm Stair		Stainless steel 316L (typical)		More options see page 5	
	Housing	Stair	nless steel 304 (typical)	Sta	inless steel 316L (optional)	
	Pressure connection S		Stainless steel 316L			
	Electrical connection		Depending on the connection type		n type	
	O-ring Not use		Not used, all stainless s	steel welding structure		
Pressure connection	1/2" BSP, 1/2" N	20 x 1.5		More options see page 5		
Electrical connection	DIN43650A, DIN43650C, Cable outlet, M12 × 1, LED Display					
Weight	225-500g (depending on pressure connection and electrical connection)					
Sealing rating	IP 65 (fulfilled together with mating connector)					

#### Electrical connector type



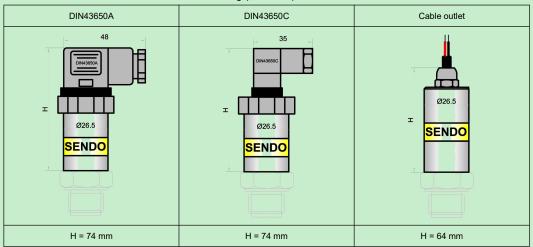
#### Electrical connections for 4-20mA current output signal (2 wire)

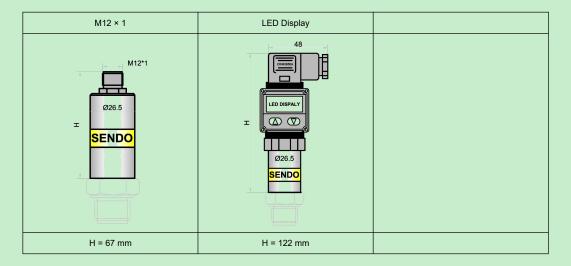


#### Electrical connections for 0-10V, 0-5V, 0.5-4.5V voltage output signal (3 wire)

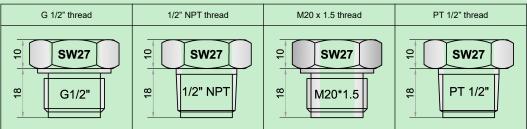
DIN43650	M12 × 1	Cable outlet
Pin 1: + supply Pin 2: GND	Pin 1: + supply Pin 3: GND	Red: + supply Black: GND
Pin 3: + output	Pin 4: + output	Blue: + output
V exc + GND/S- GND/S-	V exc + UB  V exc + GND/S-  METER	V exc + UB Red  V exc + Blue  GND/S- Black

#### Dimensions for electrical connections and housing (Unit: mm)





#### Dimensions for pressure connections (Unit: mm)



### Part number chart (How to order)

#### PART NUMBER REQUIRED: SS420.PL.01.A.01.A.06 (EXAMPLE)

1	Pressure range(bar)	PL			
	NA(-10) NB(-0.70) NC(-0.50) ND(-0.350) NE(-0.20) NF(-0.10) PA(00.1)				
	PB(00.2) PC(00.35) PD(00.5) PE(00.7) PF(01) PG(01.6) PH(02)				
	PI(02.5) PJ(04) PK(06) PL(010) PM(016) PN(025) PO(040)				
	PP(060) PQ(0100) PR(0160) PS(0200) PT(0250) PU(0300)				
	PV(0350) PW(0400) PX(0500) PY(0600) PZ(01000)				
	CA(-10.6) CB(-11.5) CC(-13) CD(-15) CE(-19) CF(-115) CG(-124)				
	1Z(Other pressure range or unit is on request)				
2	Pressure type	01			
	01(Gauge) 02(Absolute)				
3	Electrical connection	Α			
	A(DIN43650A) B(Cable Outlet) C(M12 × 1) D(LED Display) E(DIN43650C) F(Plug type)				
4	Pressure connection	01			
	01(1/2" NPT male) 02(1" NPT male) 03(3/4" NPT male) 04(G 1/2" male) 05(G 1" male)				
	06(G 3/4" male) 07(PT 1/2" male) 08(PT 1" male) 09(PT 3/4" male) 16(M20 x 1.5 male)				
	4Z(Other pressure connection is on request)				
5	Signal & supply	Α			
	A(0-3V & 3.3Vdc) B(0-2.5V & 3.3Vdc)				
6	Cable length	06			
	01(1m) 02(2m) 03(3m) 04(4m) 05(5m) 06(None) 6Z(Other length is on request)				

#### NON- REQUIRED: SS420.PL.01.A.01.A.06 - V3C

1	Material of housing	V3C
	V3C(Stainless steel 316L)	
2	Material of diaphragm	V4E
	V4D(Titanium) V4E(Tantalum) V4F(Hastelloy-C)	

### Part number chart (How to order)

#### PART NUMBER REQUIRED: SS420.T03.PL.01.A.01.A.06 (EXAMPLE)

0	Medium working temperature	T03			
	T03(150 °C, 3pcs of cooling fins) T06(200 °C, 6pcs of cooling fins) T08(240 °C, 8pcs of cooling fins)				
	0Z(Other temperature is on request)				
1	Pressure range(bar)	PL			
	PH(02) PI(02.5) PJ(04) PK(06) PL(010) PM(016) PN(025) PO(040)				
	PP(060) PQ(0100) PR(0160) PS(0200) PT(0250) PU(0300) PV(0350)				
	PW(0400) PX(0500) PY(0600) PZ(01000) CB(-11.5) CC(-13) CD(-15)				
	CE(-19) CF(-115) CG(-124) 1Z(Other pressure range or unit is on request)				
2	Pressure type	01			
	01(Gauge) 02(Absolute)				
3	Electrical connection	Α			
	A(DIN43650A) B(Cable Outlet) C(M12 × 1) D(LED Display) E(DIN43650C) F(Plug type)				
4	Pressure connection	01			
	01(1/2" NPT male) 02(1" NPT male) 03(3/4" NPT male) 04(G 1/2" male) 05(G 1" male)				
	06(G 3/4" male) 07(PT 1/2" male) 08(PT 1" male) 09(PT 3/4" male) 16(M20 x 1.5 male)				
	4Z(Other pressure connection is on request)				
5	Signal & supply	Α			
	A(0-3V & 3.3Vdc) B(0-2.5V & 3.3Vdc)				
6	Cable length	06			
	01(1m) 02(2m) 03(3m) 04(4m) 05(5m) 06(None) 6Z(Other length is on request)				

#### Contact us

Company	Ningbo Sendo Electronic Technology CO., LTD				
Email	sales@send	sales@sendo-sensor.com			
Email	cain.chen@s	cain.chen@sendo-sensor.com			
Factory	No 15, Yongxing 2nd Rd, Chengbei Industrial Park, Huizhou District, 245900 China				
Office	Building. 1#1108, Wante business center, Hi-Tech, 315040 China				
Website	http:/www.pro	essuresensorsuppliers.com	http://www.sendo-sensor.com		
Skype: sendosensor		WeChat: chenjie4884	WhatsApp: +8613616574884		
Tel: 0086-0574-2772	5960	Fax: 0086-0574-27725970	Phone: 0086-13616574884		



WARNING: DO NOT USE THIS PRODUCT AS SAFETY OR EMERGENCY STOP DEVICE OR IN ANY OTHER APPLICATION WHERE FAILURE OF THE PRODUCT COULD RESULT IN PERSONAL INJURY OR EVEN DEATH.